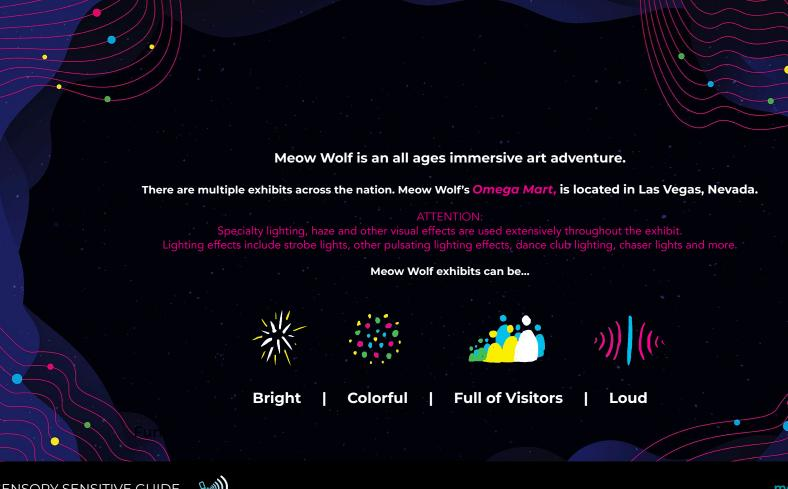
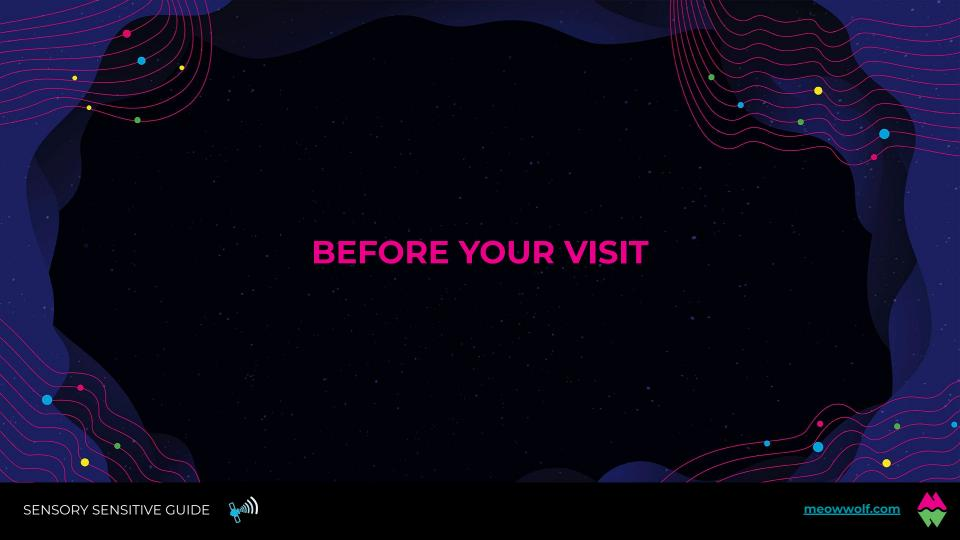


Pre-Visit Sensory Guide









GET INFORMED

For more information about Meow Wolf and its exhibits, you can check out our <u>website</u>.



Read your confirmation email. There's helpful stuff in there!

And... we recommend getting your tickets in advance.

Get tickets at OmegaMart.com





GETTING TO OMEGA MART

Located inside AREA15, an entertainment complex.

LOCATED AT

AREAI5

LAS VEGAS

ADDRESS

3215 S. Rancho Dr. Las Vegas, NV 89102

TAXI & RIDESHARE

Taxis & Rideshare are available from any Las Vegas resort, hotel or casino.

DISTANCE FROM POINTS OF INTEREST

- Henderson 18 miles
- North Las Vegas 8 miles
- Summerlin 13 miles
- Fremont Experience 5.2 miles
- Strip 1.8 miles
- Las Vegas Convention Center 1.3 miles
- McCarran Airport 2.8 miles

Reference the AREA15 campus map on the next page.







Outdoor event venue.

#GROUNDS

19 LIFTOFF

A panoramic skyline ride & lounge.

Wild Muse



THE PORTAL 360° projection mapped room.



You have no idea what's in-store for you!

MUSEUM

FIASCO

An immersive sound & light spectacle.





A-LOT #88



lumin

Illuminate your tastebuds.

MAKERS & FINDERS

1

8

SANCTUARY

BY TORR

Birdly. A flight simulator to leave you soaring. Lost Spirits



What's your story? The brain knows.



Forget everything you know about VR.



Axe throwing lounge.

DUEST

15 **BM00000**

Part bar Part arcade. Part event venue.



oddwood FIVE IRON GOLF Indoor golf simulators.



ılluminarıum

A place that can take you anyplace.

PARTICLE

An augmented reality adventure.

24 **P**VIRTUALIË

Reality is not enough

25 W-NK WÖRLD

Portals into the infinite.

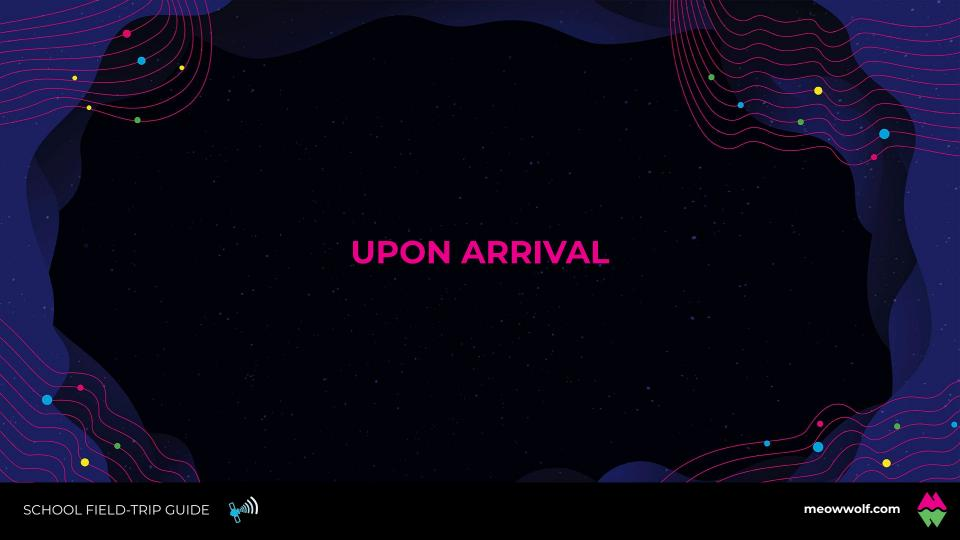


ROCKET



SOUTH PARKING

SOUTH PARKING



ABOUT AREA15

AREA15 is a large campus of retailers and immersive experiences. You will find Meow Wolf's Omega Mart within AREA15 along with many other exhibits, dining, and experiences. There are bright lights, loud sounds and it can be crowded. For more information, visit their website.











PARK IN THE **SOUTH LOT**

Enter AREA15 through the South Entrance. It's only a short walk from the south parking lot.

For your safety, you'll go through an outdoor security line where you'll be asked to show the contents of your bag. Don't worry. You won't wait long!

Go through the AREAI5 entrance and veer left (along the west side of the building). You'll see *Omega Mart* on your left. Look for the big yellow Omega arch.







ENTERING THE EXHIBIT

To purchase your ticket, you'll go to the Box Office.

If you pre-purchased your ticket, enter the Omega Mart security line where you'll be scanned by a silent metal detector. You won't be touched by the scanners or security guards.



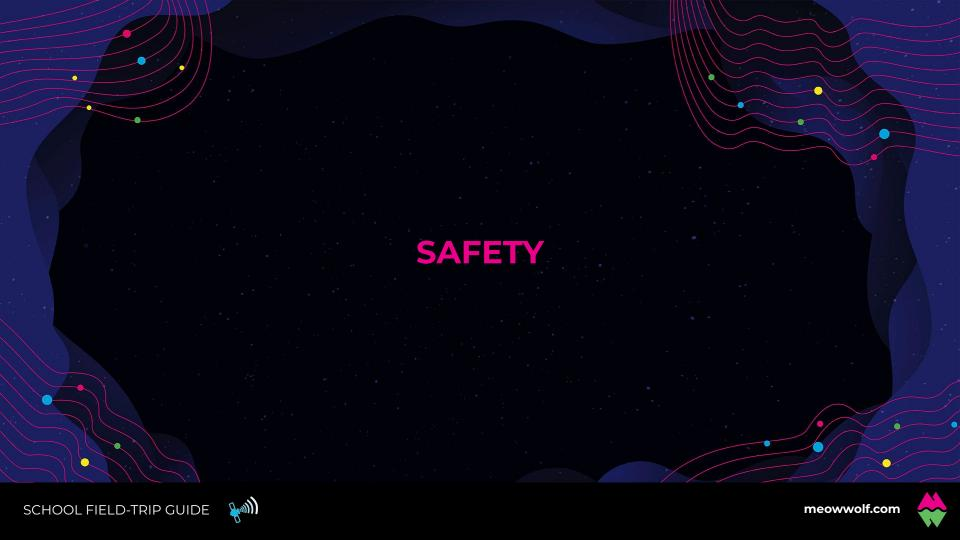
Have your ticket ready on your phone or printed, in hand!

Our hosts will scan your ticket and you're in!









SECURITY CHECKS and GUIDELINES

In the security line, your **small bag** will be checked and adults will be scanned by a metal detector wand. Security scanners do not produce lights - they will make a small sound.



Guests are encouraged to explore the exhibit freely. For this reason, we do not provide maps. Stay with your group and if you feel lost, reach out to an *Omega Mart* employee for support.

Check out our <u>FAOs</u> for more information.

Backpacks, large bags, strollers, and many other items are not allowed.

Accommodations can be made for strollers used as wheelchairs, medical devices, service animals.

Review the prohibited items list before your visit.





HELPFUL RECOMMENDATIONS

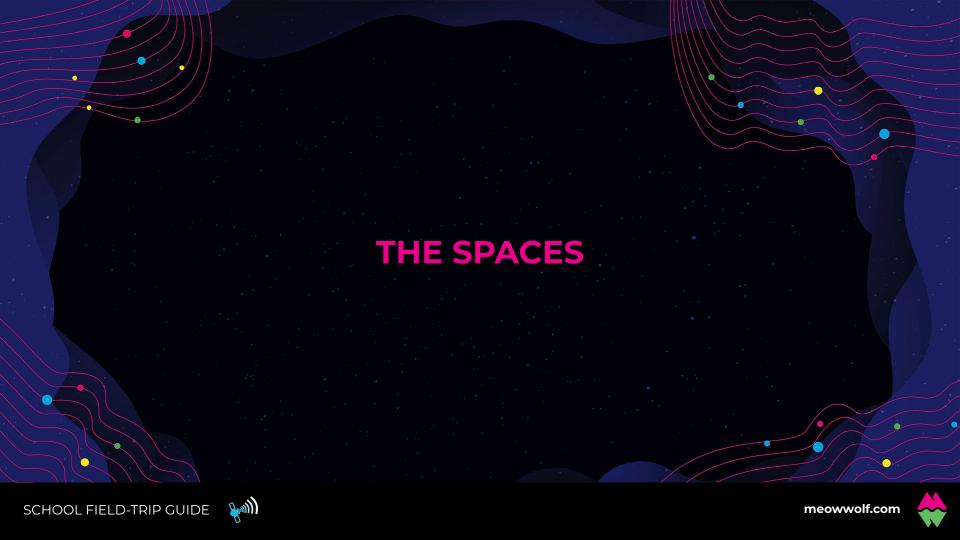
- VISIT during the week to avoid crowds and high traffic areas.
- AVOID booking your ticket reservations exactly on the hour to avoid crowds. For example, try: 11:20 AM, or 5:40 PM.
- PLAN to stay about 90 minutes.
- BORROW our sensory tools from guest-services.
 Just leave your I.D. when you borrow:
 - Headphones
 - Glasses
 - Tactile Tools
- EXPLORE the space. Let your curiosity lead you. You may get and feel lost and that's normal. Our Meow wolf staff can help if you need. There are many ways to experience the exhibit.

NEED ASSISTANCE?

Meow Wolf staff are located throughout the exhibit to assist you. You'll know them by their quirky uniforms, or black Meow Wolf shirts.







SPACE #1: OMEGA MART - 1ST FLOOR

On the surface, it looks very much like any other grocery store, but there's more in store for you. We encourage you to pick up products and explore. You are now an Omega Mart shopper! You may experience:

- Bright lights and disruptive lighting
- Lots of shoppers navigating the aisles may be difficult at times
- **Secret passages -** stay close to your party to avoid separation
- Loud sounds and disruptive alerts

Signs for **elevators and restrooms** are clearly marked on the 1st floor and 2nd floors. Find them in the back of the store and to the left.











Bright

Colorful

Crowds

Loud Noises





SPACE #2: **SEVEN MONOLITH VILLAGE-1ST FLOOR**

You may experience:

- Dark areas many secret hide-away corners. Be careful to not lose your party!
- Bright flashing lights
- Instance of strobing lights
- **Steep, narrow staircases -** may be tough to navigate with crowds
- Crawl spaces wear comfy shoes











Dark Areas

Colorful

Strobing Light

Steep Stairs





SPACE #3: **FACTORY** - 1ST FLOOR

You may experience:

- **Dark areas** many secret hide-away corners. Don't lose your party!
- Bright flashing lights
- Moving Accent Lights
- Steep, narrow staircases may be tough to navigate with crowds
- Crowds in small spaces













Dark Areas

Colorfu

Light Effects

Steep Stairs

Crowds

Loud Noises





SPACE #4: **DRAMCORP** - 2ND FLOOR

You may experience:

- **Dark areas** many secret hide-away corners. Don't lose your party!
- Moving Accent Lights
- Many exploration zones may be tough to navigate with crowds
- Atmospheric Fog
- Contained strobing lights
- Crowds in small spaces













Dark Areas

Colorfu

Strobing Light

Steep Stairs

Crowds

Loud Noises





LOW STIMULATION SPACES - 1ST & 2ND FLOORS

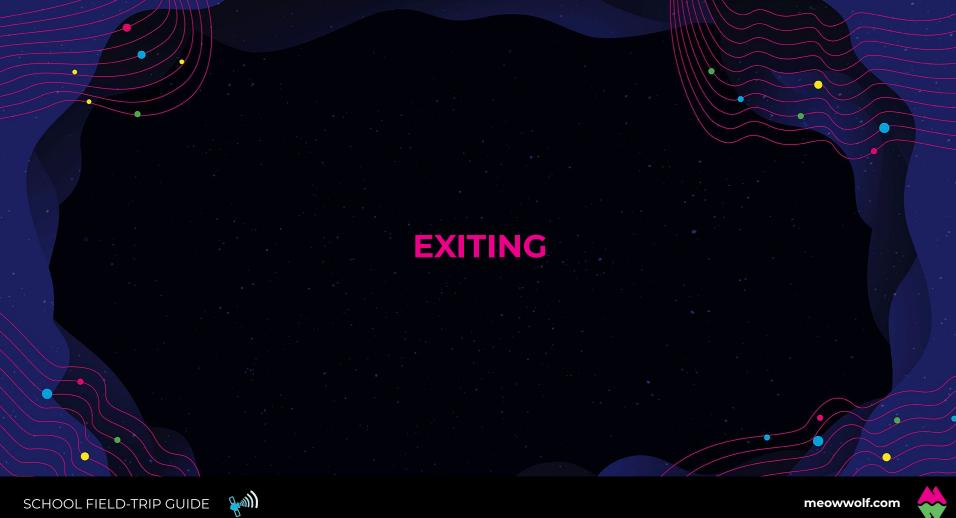
If you need a break...

Ask Meow Wolf staff to guide you to a low stimulation zone. You are welcome to return to these spaces at any time during your visit.

If you need to temporarily leave the exhibition, let staff know. They'll escort you out while you regroup and they will help you return when you're ready.











CHECK OUT AND **EXITING**

Revisit any space within the exhibit and spend as much time as you like during operating hours.

TIP: Do your shopping just before you are ready to leave. Be sure your entire party is checking out at the same time.

The main EXIT is to the left of the registers. You will not be allowed to re-enter after you leave the main exit.

TIP: Don't forget the Meow Wolf Gift shop to the left of the exit and around the corner within the AREA15 campus.

We hope you enjoy your visit and have an Omega Day!











MORE INFO

If you have questions, call the Programming and Outreach Manager, Christy Sakamoto at (725) 241-6312 or email csakamoto@meowwolf.com

Check out our **FAOs** for more information.

Special thanks to Grant A Gift for their assistance.





